



Round 5 : August 5 - 7

Morgan Park Raceway



DUNLOP SUPERSPORT 300 CHAMPIONSHIP

Race 1

Date: 06/08/22
 Event: R01
 Weather: Mostly cloudy - Temp: 18.0C
 Track: Dry - Temp: 29.9C

Started at: 14:32:19
 Laps: 10
 Starters: 25
 Printed at: 21:17

AMENDED CLASSIFICATION


Pos	No	Name	Machine	Laps	Race Time	Behind Leader	Behind Prev	Fastest Lap	On Lap	Top Speed
1	91	Taiyo AKSU (QLD) / XXX Rated Suspension / MMM M-cycles / Ricondi / OPRacing / Procycle	Yamaha YZF-R3	10	14:12.421			1:24.452	4	159
2	20	Jonathan NAHLOUS (NSW) / Complete AV / Race Dynamics / Anderson Stands	Kawasaki Ninja	10	14:12.657	.236	.236	1:24.362	5	160
3	279	Hayden NELSON (NSW) / Taree Motorcycles / Gow Moto / Knight Designs	Yamaha YZF-R3	10	14:12.737	.316	.080	1:24.176	4	162
4	39	Glenn NELSON (QLD) / AGV / Fuspport / Plugalug / Dynoverks / XXX Suspension / Always Livin	Yamaha YZF-R3	10	14:12.843	.422	.106	1:24.434	9	158
5	3	Cameron DUNKER (NSW)	Yamaha YZF-R3	10	14:13.213	.792	.370	1:24.062	9	162
6	26	Cameron SWAIN (QLD) / ProGP Racing / Y-Drive / Impella / Forcite / GB Racing / Bonamici Racing	Yamaha YZF-R3	10	14:13.231	.810	.018	1:23.946	10	160
7	46	Marianos NIKOLIS (NSW) / Ben Freestyle Tattoo Racing / Ali Baba / Le Wrap / Freestyle Tattoo Studio	Yamaha YZF-R3	10	14:14.763	2.342	1.532	1:24.284	4	162
8	25	Brodie GAWITH (VIC) / Ricondi / AGV / TCX / Peter Stevens M-cycles / SPS Panels	Yamaha YZF-R3	10	14:14.957	2.536	.194	1:24.238	4	161
9	32	Jai RUSSO (NSW) / Russo Performance / MotoStars / Ricondi / AGV Helmets / TCX Boots	Yamaha YZF-R3	10	14:28.635	16.214	13.678	1:25.638	2	156
10	33	Jack FAVELLE (NSW) / Moto City	Yamaha YZF-R3	10	14:28.828	16.407	.193	1:25.705	5	157
11	51	Sam PEZZETTA (SA) / Unitech Racing / Remo Contractors / SA Profiling / Aus Crush & Recycle	Yamaha YZF-R3	10	14:28.837	16.416	.009	1:25.471	10	157
12	22	Zac JOHNSON (VIC) / Ben Freestyle Tattoo Racing / Proworx / Freestyle Tattoo Studio / Well Sprung	Kawasaki Ninja	10	14:29.105	16.684	.268	1:25.552	10	155
13	18	Tristan VERCOE (NSW) / Jason Whitehead / RaceDNA	Kawasaki Ninja	10	14:29.486	17.065	.381	1:24.903	9	156
14	80	Cameron RENDE (SA) / Unitech Racing / Remo Contractors / SA Profiling / Aus Crush & Recycle/ YRD	Yamaha YZF-R3	10	14:29.898	17.477	.412	1:25.076	4	157
15	57	Cooper ROWNTREE (SA) / Anytime Fitness / Baseline Fabrication	Yamaha YZF-R3	10	14:39.232	26.811	9.334	1:26.324	2	157
16	65	Nate O'NEILL (QLD) / TeamBWR / RBM / XXX Suspension / Suncoast Powerhouse / RaceDNA	Yamaha YZF-R3	10	14:39.556	27.135	.324	1:26.713	9	154
17	45	Jamie PORT (VIC) / Yamaha / AGV / Ricondi / Pirelli / Motul	Yamaha YZF-R3	10	14:41.813	29.392	2.257	1:26.839	9	152
18	125	Steve DOUGHERTY (QLD) / Motorcycle Sportsmen of Qld	Yamaha YZF-R3	10	14:49.183	36.762	7.370	1:27.131	2	150
19	232	Daley MILLS (QLD) / Jason Whitehead / RaceDNA	Kawasaki Ninja	10	14:53.642	41.221	4.459	1:27.276	3	153
20	118	Mark ORGAN (QLD) / Shozo Racing / Rose City Caravan Park / Nifty Bookkeeping / Warley Consult.	Kawasaki Ninja	10	14:59.768	47.347	6.126	1:28.373	2	152
DNF	12	Henry SNELL (QLD) / Megacycle Racing / Ricondi / AGV / TCX / M-cycle Transport & Logistics	Yamaha YZF-R3	2	2:59.426	7 Laps		1:25.928	2	156
DSQ	181	Liam WATERS (QLD) / XXX Rated Suspension	Yamaha YZF-R3	10	14:12.430	.009		1:24.225	3	163

Fastest Lap was 1:23.946 by Cameron SWAIN (QLD)

Current race lap record for SS300 class - 1:22.985 by Zac LEVY (QLD) on a Yamaha R3 321 set on 07/07/19

*** POST RACE AMENDMENT (08/08/22) - No. 181 (Liam Waters) disqualified due to a breach of ASBK Technical Regulations 4.26.4 Technical Regulations (SSP300) Permitted Modifications ***

The results are provisional until the end of the time limit for protests and appeals.


 Chief Timekeeper - Scott Laing


 Race Director - Tom Williams



www.computime.com.au
 COMPUTIME RACE TIMING SYSTEMS PTY LTD





Round 5 : August 5 - 7 Morgan Park Raceway



DUNLOP SUPERSPORT 300 CHAMPIONSHIP

Race 1

Date: 06/08/22
Event: R01
Weather: Mostly cloudy - Temp: 18.0C
Track: Dry - Temp: 29.9C


Started at: 14:32:19
Laps: 10
Starters: 25
Printed at: 21:17


AMENDED LAP TIMES

No	Name	Lap 1	Lap 2	Lap 3	Lap 4	Lap 5	Lap 6	Lap 7	Lap 8	Lap 9	Lap 10
3	Cameron DUNKER (NSW)	1:30.805	1:24.558	1:25.051	1:24.111	1:24.203	1:24.632	1:24.798	1:26.609	1:24.062	1:24.384
12	Henry SNELL (QLD)	1:33.498	1:25.928								
18	Tristan VERCOE (NSW)	1:34.350	1:25.723	1:25.514	1:26.292	1:26.549	1:25.177	1:29.592	1:25.855	1:24.903	1:25.531
20	Jonathan NAHLOUS (NSW)	1:30.071	1:24.467	1:24.477	1:24.746	1:24.362	1:24.625	1:24.848	1:24.943	1:24.812	1:25.306
22	Zac JOHNSON (VIC)	1:34.718	1:26.282	1:25.823	1:26.315	1:26.114	1:25.739	1:26.566	1:25.672	1:26.324	1:25.552
25	Brodie GAWITH (VIC)	1:30.979	1:24.938	1:24.645	1:24.238	1:24.444	1:24.917	1:25.675	1:25.216	1:24.905	1:25.000
26	Cameron SWAIN (QLD)	1:30.878	1:24.603	1:24.640	1:24.076	1:24.475	1:24.508	1:24.696	1:26.892	1:24.517	1:23.946
32	Jai RUSSO (NSW)	1:32.191	1:25.638	1:25.887	1:26.835	1:26.505	1:26.434	1:26.296	1:26.710	1:26.406	1:25.733
33	Jack FAVELLE (NSW)	1:33.959	1:26.267	1:25.740	1:25.782	1:25.705	1:26.059	1:26.401	1:26.542	1:26.158	1:26.215
39	Glenn NELSON (QLD)	1:29.860	1:24.630	1:24.579	1:24.580	1:24.448	1:24.640	1:24.937	1:26.181	1:24.434	1:24.554
45	Jamie PORT (VIC)	1:36.241	1:27.451	1:27.834	1:27.104	1:27.229	1:27.167	1:27.533	1:27.176	1:26.839	1:27.239
46	Marianos NIKOLIS (NSW)	1:30.329	1:24.916	1:24.834	1:24.284	1:24.599	1:25.121	1:25.606	1:25.030	1:25.068	1:24.976
51	Sam PEZZETTA (SA)	1:33.693	1:25.943	1:26.086	1:25.984	1:26.257	1:25.631	1:27.208	1:25.881	1:26.683	1:25.471
57	Cooper ROWNTREE (SA)	1:35.459	1:26.324	1:27.533	1:26.708	1:27.182	1:27.122	1:27.828	1:27.050	1:26.980	1:27.046
65	Nate O'NEILL (QLD)	1:34.924	1:26.774	1:27.556	1:27.315	1:26.747	1:27.087	1:27.755	1:27.581	1:26.713	1:27.104
80	Cameron RENDE (SA)	1:33.435	1:26.629	1:26.755	1:25.076	1:27.093	1:25.557	1:26.887	1:26.325	1:26.133	1:26.008
91	Taiyo AKSU (QLD)	1:29.809	1:24.654	1:24.732	1:24.452	1:24.550	1:24.552	1:24.911	1:24.863	1:24.783	1:25.115
118	Mark ORGAN (QLD)	1:37.411	1:28.373	1:28.500	1:29.582	1:28.830	1:29.501	1:30.386	1:29.319	1:28.849	1:29.017
125	Steve DOUGHERTY (QLD)	1:36.730	1:27.131	1:27.185	1:27.600	1:28.245	1:27.952	1:28.411	1:28.387	1:28.784	1:28.758
181	Liam WATERS (QLD)	1:30.431	1:24.773	1:24.225	1:24.502	1:24.433	1:24.592	1:24.558	1:26.023	1:24.241	1:24.652
232	Daley MILLS (QLD)	1:37.083	1:27.410	1:27.276	1:27.425	1:28.526	1:28.661	1:29.662	1:29.489	1:29.165	1:28.945
279	Hayden NELSON (NSW)	1:31.144	1:24.501	1:24.775	1:24.176	1:24.464	1:25.054	1:24.205	1:25.295	1:24.313	1:24.810

*** POST RACE AMENDMENT (08/08/22) - No. 181 (Liam Waters) disqualified due to a breach of ASBK Technical Regulations 4.26.4 Technical Regulations (SSP300) Permitted Modifications ***

The results are provisional until the end of the time limit for protests and appeals.


Chief Timekeeper - Scott Lailg


Race Director - Tom Williams



www.computime.com.au
COMPUTIME RACE TIMING SYSTEMS PTY LTD





2022 Round 5 : August 5 - 7

Morgan Park Raceway



ASBK.COM.AU f t i y

DUNLOP SUPERSPORT 300 CHAMPIONSHIP

Race 1

Date: 06/08/22
 Event: R01
 Weather: Mostly cloudy - Temp: 18.0C
 Track: Dry - Temp: 29.9C

Started at: 14:32:19
 Laps: 10
 Starters: 25
 Printed at: 21:17

AMENDED SPLIT TIMES

Lap	Split 1	Split 2	Split 3	Lap Time	Spd	Lap	Split 1	Split 2	Split 3	Lap Time	Spd
3 Cameron DUNKER (NSW) (5th)						5	<u>29.283</u>	29.882	26.949	1:26.114	154
1	35.124	29.503	26.178	1:30.805		6	29.499	<u>29.412</u>	26.828	1:25.739	154
2	29.231	29.263	26.064	1:24.558	157	7	29.813	29.865	26.888	1:25.566	148
3	29.807	29.157	26.087	1:25.051	156	8	29.657	29.559	<u>26.456</u>	1:25.672	152
4	29.104	29.127	25.880	1:24.111	157	9	29.366	30.437	26.521	1:26.324	154
5	29.126	29.021	26.056	1:24.203	162	10	29.455	29.431	26.666	<u>1:25.552</u>	155
6	29.580	29.153	25.899	1:24.632	157	25 Brodie GAWITH (VIC) (8th)					
7	29.612	29.126	26.060	1:24.798	159	1	35.525	29.519	25.935	1:30.979	
8	29.647	30.387	26.575	1:26.609	158	2	29.421	29.456	26.061	1:24.938	159
9	29.177	29.085	<u>25.800</u>	<u>1:24.062</u>	157	3	29.542	29.272	25.831	1:24.645	157
10	<u>28.887</u>	<u>28.960</u>	26.537	1:24.384	155	4	29.336	29.235	<u>25.667</u>	<u>1:24.238</u>	161
12 Henry SNELL (QLD) (DNF)						5	29.431	<u>29.175</u>	25.838	1:24.444	159
1	37.194	29.717	26.587	1:33.498		6	29.627	29.300	25.990	1:24.917	158
2	<u>29.794</u>	<u>29.695</u>	<u>26.439</u>	<u>1:25.928</u>	156	7	29.768	29.611	26.296	1:25.675	148
18 Tristan VERCOE (NSW) (13th)						8	29.405	29.485	26.326	1:25.216	151
1	37.605	29.935	26.810	1:34.350		9	29.373	29.485	26.047	1:24.905	156
2	29.738	<u>29.659</u>	26.326	1:25.723	150	10	<u>29.174</u>	29.518	26.308	1:25.000	153
3	29.464	29.664	26.386	1:25.514	154	26 Cameron SWAIN (QLD) (6th)					
4	29.946	29.853	26.493	1:26.292	149	1	35.312	29.446	26.120	1:30.878	
5	30.350	30.091	26.108	1:26.549	153	2	29.387	29.099	26.117	1:24.603	159
6	29.313	29.765	26.099	1:25.177	148	3	29.441	29.175	26.024	1:24.640	160
7	30.611	32.290	26.691	1:29.592	148	4	29.129	28.937	26.010	1:24.076	156
8	29.565	29.931	26.359	1:25.855	148	5	29.218	29.151	26.106	1:24.475	160
9	<u>29.025</u>	29.898	<u>25.980</u>	<u>1:24.903</u>	152	6	29.481	29.089	<u>25.938</u>	1:24.508	158
10	29.721	29.677	26.133	1:25.531	156	7	29.604	29.147	25.945	1:24.696	157
20 Jonathan NAHLOUS (NSW) (2nd)						8	29.356	30.950	26.586	1:26.892	159
1	34.603	29.244	26.224	1:30.071		9	29.248	29.281	25.988	1:24.517	153
2	29.312	29.030	26.125	1:24.467	158	10	<u>28.791</u>	<u>28.930</u>	26.225	<u>1:23.946</u>	153
3	29.240	29.245	25.992	1:24.477	159	32 Jai RUSSO (NSW) (9th)					
4	29.559	29.229	<u>25.958</u>	1:24.746	154	1	36.222	29.355	26.614	1:32.191	
5	29.146	<u>28.889</u>	26.327	<u>1:24.362</u>	160	2	29.541	<u>29.384</u>	<u>26.713</u>	<u>1:25.638</u>	153
6	29.274	29.143	26.208	1:24.625	155	3	29.609	29.417	26.861	1:25.887	152
7	29.700	28.943	26.205	1:24.848	150	4	29.827	29.929	27.079	1:26.835	151
8	29.130	29.368	26.445	1:24.943	158	5	29.676	29.617	27.212	1:26.505	151
9	29.243	29.251	26.318	1:24.812	153	6	29.690	29.623	27.121	1:26.434	150
10	<u>29.076</u>	29.692	26.538	1:25.306	152	7	29.957	29.531	26.808	1:26.296	148
22 Zac JOHNSON (VIC) (12th)						8	29.940	29.941	26.829	1:26.710	149
1	37.777	29.969	26.972	1:34.718		9	29.673	30.015	26.718	1:26.406	156
2	29.714	29.707	26.861	1:26.282	153	10	<u>29.488</u>	29.513	26.732	1:25.733	152
3	29.500	29.583	26.740	1:25.823	152	33 Jack FAVELLE (NSW) (10th)					
4	29.890	29.899	26.526	1:26.315	152	1	37.401	30.053	26.505	1:33.959	

Scott Laing
 Chief Timekeeper - Scott Laing

Tom Williams
 Race Director - Tom Williams



www.computime.com.au
 COMPUTIME RACE TIMING SYSTEMS PTY LTD





2022 Round 5 : August 5 - 7

Morgan Park Raceway



DUNLOP SUPERSPORT 300 CHAMPIONSHIP

Race 1

Date: 06/08/22
 Event: R01
 Weather: Mostly cloudy - Temp: 18.0C
 Track: Dry - Temp: 29.9C

Started at: 14:32:19
 Laps: 10
 Starters: 25
 Printed at: 21:17

AMENDED SPLIT TIMES

Lap	Split 1	Split 2	Split 3	Lap Time	Spd	Lap	Split 1	Split 2	Split 3	Lap Time	Spd
51 Sam PEZZETTA (SA) (11th)						1	36.899	29.756	27.038	1:33.693	
2	29.968	29.528	26.771	1:26.267	156	2	30.091	29.389	26.463	1:25.943	157
3	29.512	30.022	26.206	1:25.740	157	3	29.615	29.584	26.887	1:26.086	155
4	29.507	29.603	26.672	1:25.782	154	4	29.612	29.523	26.849	1:25.984	155
5	29.709	29.794	26.202	1:25.705	155	5	30.364	29.565	26.328	1:26.257	153
6	29.437	29.680	26.942	1:26.059	151	6	29.451	29.433	26.747	1:25.631	153
7	30.048	29.843	26.510	1:26.401	150	7	30.683	29.978	26.547	1:27.208	150
8	29.577	30.242	26.723	1:26.542	152	8	29.606	29.543	26.732	1:25.881	149
9	29.586	30.073	26.499	1:26.158	150	9	30.074	30.119	26.490	1:26.683	156
10	29.858	29.551	26.806	1:26.215	148	10	29.434	29.605	26.432	1:25.471	152
39 Glenn NELSON (QLD) (4th)						1	34.389	29.310	26.161	1:29.860	
2	29.202	29.265	26.163	1:24.630	153	2	29.760	29.705	26.859	1:26.324	154
3	29.435	29.111	26.033	1:24.579	156	3	30.513	29.901	27.119	1:27.533	157
4	29.385	29.253	25.942	1:24.580	150	4	29.954	29.668	27.086	1:26.708	154
5	29.023	29.158	26.267	1:24.448	156	5	30.178	29.804	27.200	1:27.182	151
6	29.600	29.028	26.012	1:24.640	153	6	30.115	29.887	27.120	1:27.122	150
7	29.612	29.226	26.099	1:24.937	154	7	30.778	30.013	27.037	1:27.828	148
8	29.710	29.951	26.520	1:26.181	158	8	30.130	29.825	27.095	1:27.050	149
9	29.100	29.137	26.197	1:24.434	151	9	29.957	29.872	27.151	1:26.980	151
10	29.138	29.166	26.250	1:24.554	153	10	29.953	30.010	27.083	1:27.046	150
45 Jamie PORT (VIC) (17th)						1	38.261	30.679	27.301	1:36.241	
2	30.089	30.032	27.330	1:27.451	151	2	29.925	29.898	26.951	1:26.774	154
3	30.417	30.156	27.261	1:27.834	151	3	30.538	29.894	27.124	1:27.556	151
4	29.940	30.003	27.161	1:27.104	152	4	30.381	29.921	27.013	1:27.315	149
5	30.301	29.832	27.096	1:27.229	149	5	29.836	29.924	26.987	1:26.747	153
6	30.063	29.989	27.115	1:27.167	148	6	30.251	29.930	26.906	1:27.087	150
7	30.343	29.937	27.253	1:27.533	146	7	30.486	30.069	27.200	1:27.755	147
8	30.210	29.836	27.130	1:27.176	147	8	30.387	30.086	27.108	1:27.581	145
9	30.011	29.794	27.034	1:26.839	151	9	29.817	30.109	26.787	1:26.713	150
10	30.078	29.916	27.245	1:27.239	151	10	30.041	29.991	27.072	1:27.104	152
46 Marianos NIKOLIS (NSW) (7th)						1	34.816	29.138	26.375	1:30.329	
2	29.310	29.252	26.354	1:24.916	160	2	30.090	29.570	26.969	1:26.629	155
3	29.515	29.181	26.138	1:24.834	153	3	29.834	30.339	26.582	1:26.755	153
4	29.296	29.023	25.965	1:24.284	156	4	29.360	29.350	26.366	1:25.076	154
5	29.536	28.940	26.123	1:24.599	162	5	30.526	29.831	26.736	1:27.093	157
6	29.536	29.110	26.475	1:25.121	161	6	29.459	29.570	26.528	1:25.557	154
7	29.899	29.415	26.292	1:25.606	151	7	29.933	30.102	26.852	1:26.887	152
8	29.293	29.159	26.578	1:25.030	152	8	29.934	29.607	26.784	1:26.325	150
9	29.438	29.150	26.480	1:25.068	155						
10	29.140	29.113	26.723	1:24.976	155	80 Cameron RENDE (SA) (14th)					
						1	36.666	29.875	26.894	1:33.435	
						2	30.090	29.570	26.969	1:26.629	155
						3	29.834	30.339	26.582	1:26.755	153
						4	29.360	29.350	26.366	1:25.076	154
						5	30.526	29.831	26.736	1:27.093	157
						6	29.459	29.570	26.528	1:25.557	154
						7	29.933	30.102	26.852	1:26.887	152
						8	29.934	29.607	26.784	1:26.325	150

Scott Laing
 Chief Timekeeper - Scott Laing

Tom Williams
 Race Director - Tom Williams





2022 Round 5 : August 5 - 7

Morgan Park Raceway



ASBK.COM.AU f t i y

DUNLOP SUPERSPORT 300 CHAMPIONSHIP

Race 1

Date: 06/08/22
 Event: R01
 Weather: Mostly cloudy - Temp: 18.0C
 Track: Dry - Temp: 29.9C

Started at: 14:32:19
 Laps: 10
 Starters: 25
 Printed at: 21:17

AMENDED SPLIT TIMES

Lap	Split 1	Split 2	Split 3	Lap Time	Spd	Lap	Split 1	Split 2	Split 3	Lap Time	Spd
9	29.546	29.821	26.766	1:26.133	154	181 Liam WATERS (QLD) (DSQ)					
10	29.571	29.652	26.785	1:26.008	157	1	34.947	29.420	26.064	1:30.431	
91 Taiyo AKSU (QLD) (1st)						2	29.418	29.131	26.224	1:24.773	163
1	34.231	29.515	26.063	1:29.809		3	29.268	29.092	25.865	1:24.225	155
2	29.346	29.104	26.204	1:24.654	155	4	29.311	29.202	25.989	1:24.502	160
3	29.603	29.083	26.046	1:24.732	153	5	29.248	29.097	26.088	1:24.433	163
4	29.091	29.346	26.015	1:24.452	157	6	29.557	29.096	25.939	1:24.592	162
5	29.323	28.935	26.292	1:24.550	154	7	29.247	29.139	26.172	1:24.558	160
6	29.267	29.178	26.107	1:24.552	159	8	29.359	30.544	26.120	1:26.023	154
7	29.799	29.302	25.810	1:24.911	147	9	29.052	29.198	25.991	1:24.241	156
8	29.374	29.176	26.313	1:24.863	157	10	29.151	29.121	26.380	1:24.652	157
9	29.361	29.247	26.175	1:24.783	151	232 Daley MILLS (QLD) (19th)					
10	29.240	29.560	26.315	1:25.115	153	1	39.193	30.594	27.296	1:37.083	
118 Mark ORGAN (QLD) (20th)						2	30.128	30.226	27.056	1:27.410	151
1	38.947	30.552	27.912	1:37.411		3	30.085	30.031	27.160	1:27.276	147
2	30.539	30.345	27.489	1:28.373	152	4	30.124	30.259	27.042	1:27.425	153
3	30.717	30.446	27.337	1:28.500	148	5	30.369	30.850	27.307	1:28.526	151
4	31.188	30.491	27.903	1:29.582	147	6	30.402	30.824	27.435	1:28.661	147
5	30.945	30.685	27.200	1:28.830	149	7	31.034	30.688	27.940	1:29.662	144
6	31.457	30.493	27.551	1:29.501	148	8	30.791	30.753	27.945	1:29.489	145
7	31.757	30.634	27.995	1:30.386	145	9	30.848	30.589	27.728	1:29.165	146
8	31.061	30.604	27.654	1:29.319	145	10	30.632	30.535	27.778	1:28.945	147
9	30.575	30.480	27.794	1:28.849	149	279 Hayden NELSON (NSW) (3rd)					
10	30.810	30.661	27.546	1:29.017	147	1	35.720	29.336	26.088	1:31.144	
125 Steve DOUGHERTY (QLD) (18th)						2	29.374	29.268	25.859	1:24.501	159
1	38.822	30.804	27.104	1:36.730		3	29.498	29.276	26.001	1:24.775	160
2	30.016	30.303	26.812	1:27.131	149	4	29.193	29.143	25.840	1:24.176	157
3	30.073	30.287	26.825	1:27.185	150	5	29.436	29.051	25.977	1:24.464	162
4	30.352	30.540	26.708	1:27.600	146	6	29.621	29.186	26.247	1:25.054	160
5	30.648	30.659	26.938	1:28.245	146	7	29.572	28.792	25.841	1:24.205	149
6	30.489	30.587	26.876	1:27.952	145	8	29.229	29.995	26.071	1:25.295	157
7	30.482	30.773	27.156	1:28.411	143	9	29.151	29.103	26.059	1:24.313	159
8	30.571	30.671	27.145	1:28.387	144	10	29.168	29.075	26.567	1:24.810	158
9	30.531	30.912	27.341	1:28.784	146						
10	30.661	30.844	27.253	1:28.758	145						

*** POST RACE AMENDMENT (08/08/22) - No. 181 (Liam Waters) disqualified due to a breach of ASBK Technical Regulations 4.26.4 Technical Regulations (SSP300) Permitted Modifications ***

The results are provisional until the end of the time limit for protests and appeals.

Scott Laing
 Chief Timekeeper - Scott Laing

Tom Williams
 Race Director - Tom Williams



www.computime.com.au
 COMPUTIME RACE TIMING SYSTEMS PTY LTD





Round 5 : August 5 - 7 Morgan Park Raceway



ASBK.COM.AU f t i y



DUNLOP SUPERSPORT 300 CHAMPIONSHIP

Race 1

Date: 06/08/22
Event: R01
Weather: Mostly cloudy - Temp: 18.0C
Track: Dry - Temp: 29.9C


Started at: 14:32:19
Laps: 10
Starters: 25
Printed at: 21:17

AMENDED FASTEST LAPS SEQUENCE

Lap	Race Pos	No	Name	Machine	Fastest Lap	On Lap
2	1	91	Taiyo AKSU (QLD)	Yamaha YZF-R3	1:24.654	2
2	2	39	Glenn NELSON (QLD)	Yamaha YZF-R3	1:24.630	2
2	3	20	Jonathan NAHLOUS (NSW)	Kawasaki Ninja	1:24.467	2
3	4	181	Liam WATERS (QLD)	Yamaha YZF-R3	1:24.225	3
4	5	26	Cameron SWAIN (QLD)	Yamaha YZF-R3	1:24.076	4
9	6	3	Cameron DUNKER (NSW)	Yamaha YZF-R3	1:24.062	9
10	7	26	Cameron SWAIN (QLD)	Yamaha YZF-R3	1:23.946	10

*** POST RACE AMENDMENT (08/08/22) - No. 181 (Liam Waters) disqualified due to a breach of ASBK Technical Regulations 4.26.4 Technical Regulations (SSP300) Permitted Modifications ***

The results are provisional until the end of the time limit for protests and appeals.


Chief Timekeeper - Scott Laing


Race Director - Tom Williams



www.computime.com.au
COMPUTIME RACE TIMING SYSTEMS PTY LTD





Round 5 : August 5 - 7

Morgan Park Raceway



ASBK.COM.AU f t i y

DUNLOP SUPERSPORT 300 CHAMPIONSHIP

Race 1

Date: 06/08/22
 Event: R01
 Weather: Mostly cloudy - Temp: 18.0C
 Track: Dry - Temp: 29.9C

Started at: 14:32:19
 Laps: 10
 Starters: 25
 Printed at: 21:17

AMENDED LAP SHEET

No	Lap Time	Gap	No	Lap Time	Gap	No	Lap Time	Gap	No	Lap Time	Gap	No	Lap Time	Gap			
Lap 1			46	1:24.916	.782	18	1:25.514	6.572	45	1:27.104	14.983	20	1:24.625	.011	91	1:24.552	.012
91	1:29.809		3	1:24.558	.900	51	1:26.086	6.707	125	1:27.600	14.999	181	1:24.592	.219	26	1:24.508	.443
39	1:29.860	.051	26	1:24.603	1.018	33	1:25.740	6.951	232	1:27.425	15.547	3	1:24.632	.623	46	1:25.121	1.346
20	1:30.071	.262	279	1:24.501	1.182	80	1:26.755	7.804	118	1:29.582	20.219	279	1:25.054	1.377	25	1:24.917	1.424
46	1:30.329	.520	25	1:24.938	1.454	22	1:25.823	7.808	Lap 5			32	1:26.434	10.753	33	1:26.059	10.775
181	1:30.431	.622	32	1:25.638	3.366	65	1:27.556	10.239	39	1:24.448		51	1:25.631	10.857	18	1:25.177	10.868
3	1:30.805	.996	12	1:25.928	4.963	57	1:27.533	10.301	20	1:24.362	.026	80	1:25.557	11.808	22	1:25.739	12.254
26	1:30.878	1.069	51	1:25.943	5.173	125	1:27.185	12.031	91	1:24.550	.100	57	1:27.122	17.591	65	1:27.087	17.666
25	1:30.979	1.170	80	1:26.629	5.601	45	1:27.834	12.511	181	1:24.433	.267	45	1:27.167	20.289	125	1:27.952	22.106
279	1:31.144	1.335	18	1:25.723	5.610	232	1:27.276	12.754	26	1:24.475	.575	51	1:25.631	10.857	18	1:25.177	10.868
32	1:32.191	2.382	33	1:26.267	5.763	118	1:28.500	15.269	3	1:24.203	.631	18	1:25.177	10.868	80	1:25.557	11.808
80	1:33.435	3.626	22	1:26.282	6.537	Lap 4			46	1:24.599	.865	279	1:24.464	.963	22	1:25.739	12.254
12	1:33.498	3.689	65	1:26.774	7.235	91	1:24.452		279	1:24.464	.963	25	1:24.444	1.147	57	1:27.122	17.591
51	1:33.693	3.884	57	1:26.324	7.320	39	1:24.580	.002	25	1:24.444	1.147	32	1:26.505	8.959	65	1:27.087	17.666
33	1:33.959	4.150	45	1:27.451	9.229	20	1:24.746	.114	32	1:26.505	8.959	33	1:25.705	9.356	45	1:27.167	20.289
18	1:34.350	4.541	125	1:27.131	9.398	181	1:24.502	.284	33	1:25.705	9.356	181	1:24.558	.082	20	1:24.848	.082
22	1:34.718	4.909	232	1:27.410	10.030	26	1:24.076	.550	51	1:26.257	9.866	91	1:24.911	.146	91	1:24.911	.146
65	1:34.924	5.115	118	1:28.373	11.321	46	1:24.284	.716	18	1:26.549	10.331	39	1:24.937	.160	39	1:24.937	.160
57	1:35.459	5.650	Lap 3			3	1:24.111	.878	80	1:27.093	10.891	26	1:24.696	.362	3	1:24.798	.644
45	1:36.241	6.432	20	1:24.477		279	1:24.176	.949	22	1:26.114	11.155	3	1:24.798	.644	279	1:24.205	.805
125	1:36.730	6.921	39	1:24.579	.054	25	1:24.238	1.153	57	1:27.182	15.109	279	1:24.205	.805	46	1:25.606	2.175
232	1:37.083	7.274	91	1:24.732	.180	32	1:26.835	6.904	65	1:26.747	15.219	46	1:25.606	2.175			
118	1:37.411	7.602	181	1:24.225	.414	51	1:25.984	8.059	45	1:27.229	17.762						
Lap 2			46	1:24.834	1.064	33	1:25.782	8.101	125	1:28.245	18.794						
91	1:24.654		26	1:24.640	1.106	18	1:26.292	8.232	232	1:28.526	19.623						
39	1:24.630	.027	3	1:25.051	1.399	80	1:25.076	8.248	118	1:28.830	24.599						
20	1:24.467	.075	279	1:24.775	1.405	22	1:26.315	9.491	Lap 6								
181	1:24.773	.741	25	1:24.645	1.547	57	1:26.708	12.377	39	1:24.640							
			32	1:25.887	4.701	65	1:27.315	12.922									

Scott Laing
 Chief Timekeeper - Scott Laing

Tom Williams
 Race Director - Tom Williams



www.computime.com.au
 COMPUTIME RACE TIMING SYSTEMS PTY LTD





Round 5 : August 5 - 7

Morgan Park Raceway



ASBK.COM.AU f t i y



DUNLOP SUPERSPORT 300 CHAMPIONSHIP

Race 1

Date: 06/08/22
 Event: R01
 Weather: Mostly cloudy - Temp: 18.0C
 Track: Dry - Temp: 29.9C

Started at: 14:32:19
 Laps: 10
 Starters: 25
 Printed at: 21:17

AMENDED LAP SHEET

No	Lap Time	Gap	No	Lap Time	Gap	No	Lap Time	Gap
						Lap 10		
25	1:25.675	2.322	57	1:27.050	22.683	91	1:25.115	
32	1:26.296	12.272	65	1:27.581	23.216	181	1:24.652	.009
33	1:26.401	12.399	45	1:27.176	25.212	20	1:25.306	.236
51	1:27.208	13.288	125	1:28.387	29.118	279	1:24.810	.316
80	1:26.887	13.918	232	1:29.489	33.009	39	1:24.554	.422
22	1:26.566	14.043	118	1:29.319	39.379	3	1:24.384	.792
18	1:29.592	15.683	Lap 9			26	1:23.946	.810
57	1:27.828	20.642	91	1:24.783		46	1:24.976	2.342
65	1:27.755	20.644	20	1:24.812	.045	25	1:25.000	2.536
45	1:27.533	23.045	181	1:24.241	.472	32	1:25.733	16.214
125	1:28.411	25.740	279	1:24.313	.621	33	1:26.215	16.407
232	1:29.662	28.529	39	1:24.434	.983	51	1:25.471	16.416
118	1:30.386	35.069	3	1:24.062	1.523	22	1:25.552	16.684
Lap 8			26	1:24.517	1.979	18	1:25.531	17.065
91	1:24.863		46	1:25.068	2.481	80	1:26.008	17.477
20	1:24.943	.016	25	1:24.905	2.651	57	1:27.046	26.811
181	1:26.023	1.014	33	1:26.158	15.307	65	1:27.104	27.135
279	1:25.295	1.091	32	1:26.406	15.596	45	1:27.239	29.392
39	1:26.181	1.332	51	1:26.683	16.060	125	1:28.758	36.762
46	1:25.030	2.196	22	1:26.324	16.247	232	1:28.945	41.221
3	1:26.609	2.244	80	1:26.133	16.584	118	1:29.017	47.347
26	1:26.892	2.245	18	1:24.903	16.649			
25	1:25.216	2.529	57	1:26.980	24.880			
33	1:26.542	13.932	65	1:26.713	25.146			
32	1:26.710	13.973	45	1:26.839	27.268			
51	1:25.881	14.160	125	1:28.784	33.119			
22	1:25.672	14.706	232	1:29.165	37.391			
80	1:26.325	15.234	118	1:28.849	43.445			
18	1:25.855	16.529						

*** POST RACE AMENDMENT (08/08/22) - No. 181 (Liam Waters) disqualified due to a breach of ASBK Technical Regulations 4.26.4 Technical Regulations (SSP300) Permitted Modifications ***

The results are provisional until the end of the time limit for protests and appeals.

Scott Laing
 Chief Timekeeper - Scott Laing

Tom Williams
 Race Director - Tom Williams



www.computime.com.au
 COMPUTIME RACE TIMING SYSTEMS PTY LTD





Round 5 : August 5 - 7

Morgan Park Raceway



ASBK.COM.AU f t i y

DUNLOP SUPERSPORT 300 CHAMPIONSHIP

Race 1

Date: 06/08/22
 Event: R01
 Weather: Mostly cloudy - Temp: 18.0C
 Track: Dry - Temp: 29.9C

Started at: 14:32:19
 Laps: 10
 Starters: 25
 Printed at: 21:17

AMENDED LAP CHART

Name	Grid	1	2	3	4	5	6	7	8	9	10	Name
T. AKSU	91	91	91	20	91	20	20	181	91	91	91	T. AKSU
G. NELSON	39	39	39	39	39	20	20	20	20	20	181	L. WATERS
J. NAHLOUS	20	20	20	91	20	91	91	91	181	181	20	J. NAHLOUS
L. WATERS	181	46	181	181	181	181	181	39	279	279	279	H. NELSON
C. SWAIN	26	181	46	46	26	26	26	26	39	39	39	G. NELSON
C. DUNKER	3	3	3	26	46	3	3	3	46	3	3	C. DUNKER
H. NELSON	279	26	26	3	3	46	46	279	3	26	26	C. SWAIN
B. GAWITH	25	25	279	279	279	279	279	46	26	46	46	M. NIKOLIS
M. NIKOLIS	46	279	25	25	25	25	25	25	25	25	25	B. GAWITH
J. FAVELLE	33	32	32	32	32	32	32	32	33	33	32	J. RUSSO
T. VERCOE	18	80	12	18	51	33	33	33	32	32	33	J. FAVELLE
J. RUSSO	32	12	51	51	33	51	51	51	51	51	51	S. PEZZETTA
S. PEZZETTA	51	51	80	33	18	18	18	80	22	22	22	Z. JOHNSON
H. SNELL	12	33	18	80	80	80	80	22	80	80	18	T. VERCOE
C. RENDE	80	18	33	22	22	22	22	18	18	18	80	C. RENDE
S. DOUGHERTY	125	22	22	65	57	57	57	57	57	57	57	C. ROWNTREE
J. PORT	45	65	65	57	65	65	65	65	65	65	65	N. O'NEILL
C. ROWNTREE	57	57	57	125	45	45	45	45	45	45	45	J. PORT
N. O'NEILL	65	45	45	45	125	125	125	125	125	125	125	S. DOUGHERTY
M. ORGAN	118	125	125	232	232	232	232	232	232	232	232	D. MILLS
D. MILLS	232	232	232	118	118	118	118	118	118	118	118	M. ORGAN
Z. JOHNSON	22	118	118									
K. O'DONNELL	49											K. O'DONNELL

*** POST RACE AMENDMENT (08/08/22) - No. 181 (Liam Waters) disqualified due to a breach of ASBK Technical Regulations 4.26.4 Technical Regulations (SSP300) Permitted Modifications ***

The results are provisional until the end of the time limit for protests and appeals.

Scott Laing
 Chief Timekeeper - Scott Laing

Tom Williams
 Race Director - Tom Williams



www.computime.com.au
 COMPUTIME RACE TIMING SYSTEMS PTY LTD





Round 5 : August 5 - 7

Morgan Park Raceway



DUNLOP SUPERSPORT 300 CHAMPIONSHIP

Race 1

Date: 06/08/22
 Event: R01
 Weather: Mostly cloudy - Temp: 18.0C
 Track: Dry - Temp: 29.9C

Started at: 14:32:19
 Laps: 10
 Starters: 25
 Printed at: 21:17

AMENDED BEST PARTIAL TIMES

Pos	Split 1		Split 2		Split 3		LAP		
	Name	Time	Name	Time	Name	Time	Name	Ideal	Fastest
1	C. SWAIN	28.791	H. NELSON	28.792	B. GAWITH	25.667	C. DUNKER	1:23.647	1:24.062
2	C. DUNKER	28.887	J. NAHLOUS	28.889	C. DUNKER	25.800	C. SWAIN	1:23.659	1:23.946
3	G. NELSON	29.023	C. SWAIN	28.930	T. AKSU	25.810	H. NELSON	1:23.783	1:24.176
4	T. VERCOE	29.025	T. AKSU	28.935	H. NELSON	25.840	T. AKSU	1:23.836	1:24.452
5	L. WATERS	29.052	M. NIKOLIS	28.940	L. WATERS	25.865	J. NAHLOUS	1:23.923	1:24.362
6	J. NAHLOUS	29.076	C. DUNKER	28.960	C. SWAIN	25.938	G. NELSON	1:23.993	1:24.434
7	T. AKSU	29.091	G. NELSON	29.028	G. NELSON	25.942	L. WATERS	1:24.009	1:24.225
8	M. NIKOLIS	29.140	L. WATERS	29.092	J. NAHLOUS	25.958	B. GAWITH	1:24.016	1:24.238
9	H. NELSON	29.151	B. GAWITH	29.175	M. NIKOLIS	25.965	M. NIKOLIS	1:24.045	1:24.284
10	B. GAWITH	29.174	C. RENDE	29.350	T. VERCOE	25.980	T. VERCOE	1:24.664	1:24.903
11	Z. JOHNSON	29.283	J. RUSSO	29.384	J. FAVELLE	26.202	C. RENDE	1:25.076	1:25.076
12	C. RENDE	29.360	S. PEZZETTA	29.389	S. PEZZETTA	26.328	Z. JOHNSON	1:25.151	1:25.552
13	S. PEZZETTA	29.434	Z. JOHNSON	29.412	C. RENDE	26.366	S. PEZZETTA	1:25.151	1:25.471
14	J. FAVELLE	29.437	J. FAVELLE	29.528	H. SNELL	26.439	J. FAVELLE	1:25.167	1:25.705
15	J. RUSSO	29.488	T. VERCOE	29.659	Z. JOHNSON	26.456	J. RUSSO	1:25.486	1:25.638
16	C. ROWNTREE	29.760	C. ROWNTREE	29.668	J. RUSSO	26.614	H. SNELL	1:25.928	1:25.928
17	H. SNELL	29.794	H. SNELL	29.695	S. DOUGHERTY	26.708	C. ROWNTREE	1:26.287	1:26.324
18	N. O'NEILL	29.817	J. PORT	29.794	N. O'NEILL	26.752	N. O'NEILL	1:26.463	1:26.713
19	J. PORT	29.940	N. O'NEILL	29.894	C. ROWNTREE	26.859	J. PORT	1:26.768	1:26.839
20	S. DOUGHERTY	30.016	D. MILLS	30.031	J. PORT	27.034	S. DOUGHER	1:27.011	1:27.131
21	D. MILLS	30.085	S. DOUGHERTY	30.287	D. MILLS	27.042	D. MILLS	1:27.158	1:27.276
22	M. ORGAN	30.539	M. ORGAN	30.345	M. ORGAN	27.200	M. ORGAN	1:28.084	1:28.373

*** POST RACE AMENDMENT (08/08/22) - No. 181 (Liam Waters) disqualified due to a breach of ASBK Technical Regulations 4.26.4 Technical Regulations (SSP300) Permitted Modifications ***

The results are provisional until the end of the time limit for protests and appeals.

Scott Laing
 Chief Timekeeper - Scott Laing

Tom Williams
 Race Director - Tom Williams



www.computime.com.au
 COMPUTIME RACE TIMING SYSTEMS PTY LTD





Round 5 : August 5 - 7 Morgan Park Raceway




ASBK.COM.AU f t i y

AUSTRALIAN SUPERSPORT 300 CHAMPIONSHIP AMENDED PROGRESSIVE ROUND POINTS

AUSTRALIAN SUPERSPORT 300 CHAMPIONSHIP

Pos	No	Name	Machine	Rnd 4 Pole	Rnd 4 Race 1	Total
1	91	Taiyo AKSU	Yamaha	1	25	26
2	20	Jonathan NAHLOUS	Kawasaki		20	20
3	279	Hayden NELSON	Yamaha		18	18
4	39	Glenn NELSON	Yamaha		17	17
5	3	Cameron DUNKER	Yamaha		16	16
6	26	Cameron SWAIN	Yamaha		15	15
7	46	Marianos NIKOLIS	Yamaha		14	14
8	25	Brodie GAWITH	Yamaha		13	13
9	32	Jai RUSSO	Yamaha		12	12
10	33	Jack FAVELLE	Yamaha		11	11
11	51	Sam PEZZETTA	Yamaha		10	10
12	22	Zac JOHNSON	Kawasaki		9	9
13	18	Tristan VERCOE	Kawasaki		8	8
14	80	Cameron RENDE	Yamaha		7	7
15	57	Cooper ROWNTREE	Yamaha		6	6
16	65	Nate O'NEILL	Yamaha		5	5
17	45	Jamie PORT	Yamaha		4	4
18	125	Steve DOUGHERTY	Yamaha		3	3
19	232	Daley MILLS	Kawasaki		2	2
20	118	Mark ORGAN	Kawasaki		1	1


Chief Timekeeper - Scott Laing


Race Director - Tom Williams



www.computime.com.au
COMPUTIME RACE TIMING SYSTEMS PTY LTD





Round 5 : August 5 - 7

Morgan Park Raceway



ASBK.COM.AU f t i y

AUSTRALIAN SUPERSPORT 300 CHAMPIONSHIP

AMENDED PROGRESSIVE CHAMPIONSHIP POINTS

AUSTRALIAN SUPERSPORT 300 CHAMPIONSHIP

Pos	No	Name	Machine	Rnd 1 PI	Rnd 2 Qld	Rnd 3 W/fld	Rnd 4 Pole	Rnd 4 Race 1	Total
1	3	Cameron DUNKER	Yamaha	48	60	76		16	200
2	39	Glenn NELSON	Yamaha	38	66	54		17	175
3	16	James JACOBS	Kawasaki	54	55	50			159
4	12	Henry SNELL	Yamaha	68	52	37			157
5	91	Taiyo AKSU	Yamaha	51	18	57	1	25	152
6	279	Hayden NELSON	Yamaha	29	38	51		18	136
7	32	Jai RUSSO	Yamaha	37	35	24		12	108
8	51	Sam PEZZETTA	Yamaha	34	29	34		10	107
9	20	Jonathan NAHLOUS	Kawasaki	14	51	16		20	101
10	25	Brodie GAWITH	Yamaha		39	39		13	91
11	66	Mitchell SIMPSON	Yamaha	26	34				60
12	26	Cameron SWAIN	Yamaha			43		15	58
13	23	Jordan SIMPSON	Yamaha	13	10	30			53
14	46	Marianos NIKOLIS	Yamaha			36		14	50
15	88	Joseph MARINIELLO	Kawasaki	43					43
16	57	Cooper ROWNTREE	Yamaha	10		25		6	41
17	11	Brandon DEMMERY	Yamaha	39					39
18	63	Clay CLEGG	Yamaha	21	16				37
19	181	Liam WATERS	Yamaha	35					35
20	85	Jayden MARTIN	Yamaha	4	30				34
21	355	Laura BROWN	Yamaha	34					34
22	65	Nate O'NEILL	Yamaha		22			5	27
23	45	Jamie PORT	Yamaha			20		4	24
24	222	Lincoln KNIGHT	Yamaha	23					23
25	33	Jack FAVELLE	Yamaha	11				11	22
26	97	Peter NERLICH	Kawasaki	12					12
27	22	Zac JOHNSON	Kawasaki					9	9
28	18	Tristan VERCOE	Kawasaki					8	8
29	80	Cameron RENDE	Yamaha					7	7
30	5	Jake SENIOR	Yamaha	4					4
31	125	Steve DOUGHERTY	Yamaha					3	3
32	232	Daley MILLS	Kawasaki					2	2
33	118	Mark ORGAN	Kawasaki					1	1

Scott Laing
 Chief Timekeeper - Scott Laing

Tom Williams
 Race Director - Tom Williams



www.computime.com.au
 COMPUTIME RACE TIMING SYSTEMS PTY LTD





Round 5 : August 5 - 7 Morgan Park Raceway



ASBK.COM.AU f t i y



DUNLOP SUPERSPORT 300 CHAMPIONSHIP Race 1

Date: 06/08/22
Event: R01
Weather: Mostly cloudy - Temp: 18.0C
Track: Dry - Temp: 29.9C

Started at: 14:32:19
Laps: 10
Starters: 25
Printed at: 21:17

AMENDED RACE INFORMATION

Time	Description
14:27:23	PIT EXIT OPEN
14:27:23	SIGHTING LAP STARTED
14:29:24	BIKES ON GRID
14:30:05	WARM UP LAP STARTED
14:32:19	Event Start
14:35:17	NO JUMP STARTS
14:36:59	Rider 12 (Henry SNELL) CRASHED TURN 9 - RIDER UP
14:46:32	Chequered Flag
14:48:17	Event Finish

*** POST RACE AMENDMENT (08/08/22) - No. 181 (Liam Waters) disqualified due to a breach of ASBK Technical Regulations 4.26.4 Technical Regulations (SSP300) Permitted Modifications ***

The results are provisional until the end of the time limit for protests and appeals.


Chief Timekeeper - Scott Laing


Race Director - Tom Williams



www.computime.com.au
COMPUTIME RACE TIMING SYSTEMS PTY LTD

